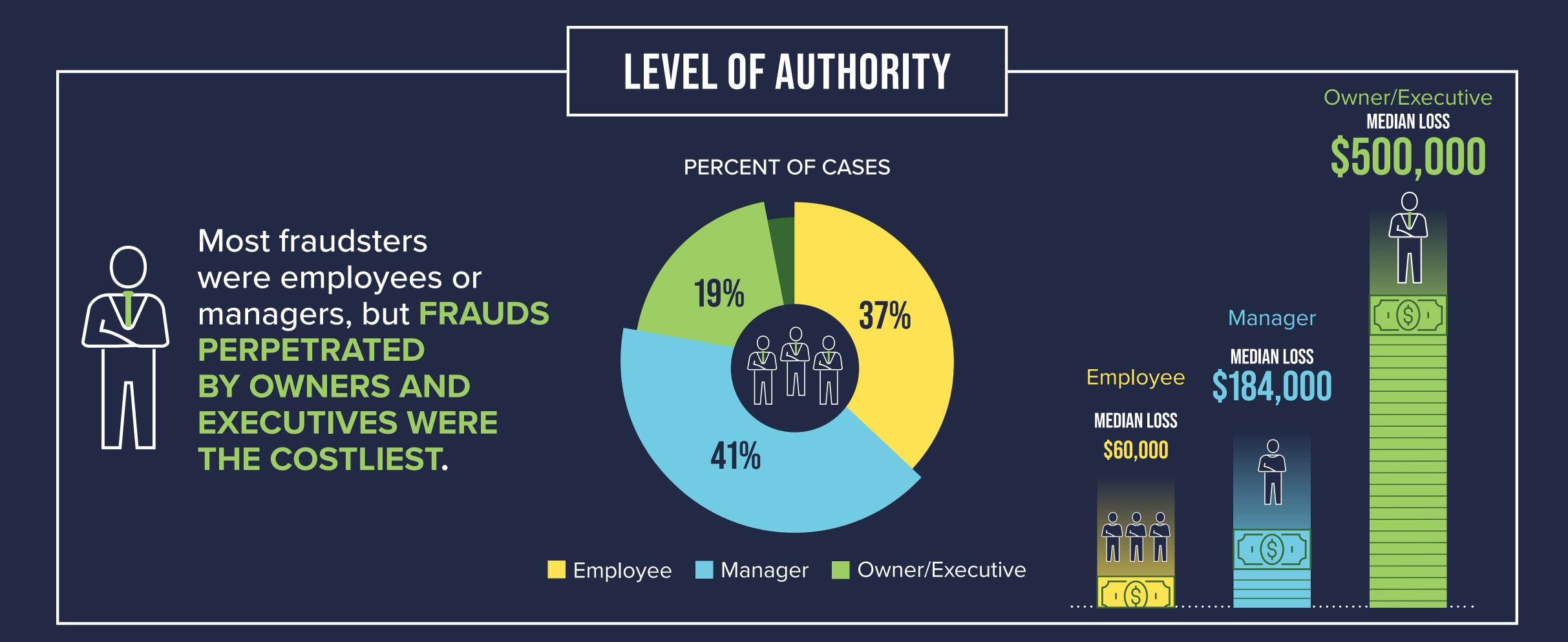
# PROFILE OF A FRAUDSTER



**MEDIAN LOSS** 

### TENURE

#### THE LONGER

a fraudster has worked for an organization, THE MORE **COSTLY** their fraud.

**MEDIAN LOSS** \$137,000 **MEDIAN LOSS** \$100,000 **MEDIAN LOSS** \$50,000 1 YEAR 1-5 6–10 **10 YEARS** OR MORE OR LESS **YEARS YEARS** 

## GENDER

**WOMEN** committed fewer frauds and caused lower losses.



\$158,000 **MEDIAN LOSS** 





\$100,000 **MEDIAN LOSS** 





**67**%

## **EDUCATION**

### **TWO-THIRDS** of occupational fraudsters **HAD**

**A UNIVERSITY** DEGREE OR HIGHER.

3X AS HIGH as those who acted alone. 1 Perpetrator **MEDIAN LOSS** \$75,000

COLLUSION



**FRAUDSTERS WHO COLLUDED** with

others caused median losses **MORE THAN** 




2+ Perpetrators **MEDIAN LOSS** 

Fraudsters WITHOUT A DEGREE caused **LOWER LOSSES**.

No university degree

\$100,000 MEDIAN LOSS




University degree or higher \$200,000 MEDIAN LOSS

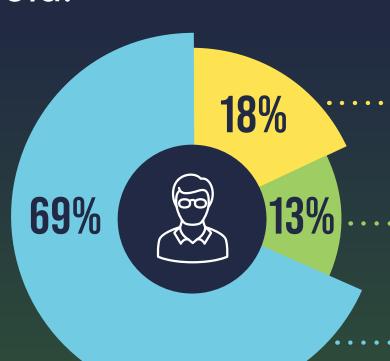
# AGE MORE THAN TWO-THIRDS of fraudsters were 31–50 years old.



FRAUDSTERS OVER THE AGE OF 50 caused the highest median losses.



>50



**MEDIAN LOSS** 

**MEDIAN LOSS** \$50,000 **MEDIAN LOSS** 

\$136,000